

RESEARCH ARTICLE

Knowledge, Attitudes, and Practices of Optometrists Regarding Low Vision Services in Saudi Arabia

Godwin O. Ovenseri-Ogbomo^{1,*} and Waleed Alghamdi¹

¹Department of Optometry, College of Applied Medical Sciences, Qassim University, Saudi Arabia

Abstract:

Purpose:

To address the human resources challenge for the provision of low vision services in Saudi Arabia, this study sought to investigate the knowledge, attitudes, and practices of optometrists in Saudi Arabia regarding low vision services. The knowledge and attitudes to low vision services can influence the provision of low vision services by optometrists.

Methods:

A prospective cross-sectional survey of optometrists practicing in Saudi Arabia was undertaken using an online questionnaire designed to elicit the opinions of respondents. The online questionnaire was sent out to optometrists on the official mailing list of registered optometrists and those on the mailing list of the Saudi Society of Optometry.

Results:

Only 26.5% of the respondents correctly indicated the correct designation of low vision in terms of visual acuity. Although 95.8% indicated that optical low vision devices could help people with low vision, 81.6% reported that low vision devices were expensive, and 42.9% felt low vision practice was not profitable. Only 10.4% of respondents provide low vision services in their practice. Insufficient training in low vision care was the main barrier militating against the provision of low vision services.

Conclusion:

The pertinent finding in this study is that about a quarter of the respondents could correctly designate low vision in terms of visual acuity using the World Health Organization (WHO) definition. The study concluded that there was poor knowledge, attitudes, and practices of optometrists in Saudi Arabia regarding low vision, which has implications for the provision of low vision services by optometrists.

Keywords: Low vision practice, Optometrists, Saudi Arabia, Perception, Barriers, Vision impairment.

Article History	Received: January 23, 2021	Revised: July 17, 2021	Accepted: July 28, 2021

1. INTRODUCTION

Visual impairment is a major public health challenge and has implications for the individual affected, the family, and society. According to the World Health Organization (WHO), visual impairment encompasses both low vision and blindness, with both defined in terms of visual acuity loss. Visual acuity of less than 6/18 but equal to or better than 3/60 and a visual field loss of less than 20 characterizes low vision, while blindness is a visual acuity of less than 3/60 and a visual field loss of less than 10 [1, 2]. Low vision has a significant economic, social, psychological, and educational impact on those affected. The provision of low vision services to affected individuals could mitigate some of these impacts.

Low vision is a significant public health concern in the Kingdom of Saudi Arabia (KSA). A nationwide survey of blindness reported the prevalence of blindness and low vision to be 1.5% and 7.8%, respectively [3]. This was reported to be 20 times the magnitude of blindness in the United States [4]. Regional variation exists in the prevalence of low vision and visual impairment across KSA – ranging from 0.7% in Bisha to 6.4% in Asha [5 - 8]. There are also age variations in the prevalence of visual impairment in KSA. In adults 18 years and older, the prevalence of visual impairment has been reported to be 13.9% in Aljouf province [3] and 23.5% in Arar district [9],

^{*} Address correspondence to this author at Department of Optometry, College of Applied Medical Sciences, Qassim University, Saudi Arabia; Tel: +966592230573;

E-mails: godwin.ovenseri-ogbomo@uniben.edu; g.ovenseri@qu.edu.sa

whereas in children younger than 18 years, the prevalence of visual impairment is 7.0% in Riyadh [10] and 8.8% in Al-Baha region [11].

Given the magnitude of low vision and visual impairment in the Kingdom, there appears to be poor low vision service provision. In a study of the state of low vision in 2006 [12], it was reported that 95% of hospitals in Riyadh do not provide low vision services and that 75% of low vision cases were seen by ophthalmologists while optometrists see 25%. The author [12] further remarked that many of those who attend to patients with low vision have not had any specialist training in low vision care. This report underscores the dire situation with the provision of low vision services in Saudi Arabia.

In the present study, the authors could not verify the number of optometrists in Saudi Arabia. While the number of optometrists could not be precisely determined, it has been estimated that there is one optometrist for every 95,500 people in Saudi Arabia [13, 14]. This ratio falls short of the best practice in developed countries such as the USA and Australia (1:10,000) [14] or the minimum recommended by the World Health Organization (WHO) (1:50,000) [15].

This shortfall in the number of optometrists will further impact the provision of low vision services in the Kingdom. Following their global survey of low vision services, Chiang and Keeffe [16] suggested three areas for action to improve access to low vision services: human resources, sustainability of services, and advocacy [17]. In order to address the human resource component of the strategy for improving access to low vision services in Saudi Arabia, this study was designed to investigate the knowledge, attitudes, and practices of optometrists in Saudi Arabia regarding low vision services. The information obtained will help in addressing the human resource for low vision services in KSA. Furthermore, the outcome of this study could form a basis for review of the current curriculum of optometrists in Saudi Arabia with the goal of including content that will enable graduates of the training institutions to be able to provide low vision services.

2. MATERIALS AND METHODS

This prospective cross-sectional exploratory study was conducted among optometrists practicing in the Kingdom of Saudi Arabia (KSA). The study employed the knowledge, attitudes, and practices (KAP) approach using a semistructured questionnaire to survey the opinion of optometrists in Saudi Arabia. The KAP survey has been reported to be the best approach in a study designed to identify baseline knowledge, attitudes, and practices as well as provide information on needs and barriers related to a subject matter [18, 19]. A link to the pre-tested questionnaire was e-mailed out to optometrists on the official mailing list of registered optometry. Furthermore, the link to the online questionnaire was sent *via* social media such as WhatsApp and Twitter to optometrists in Saudi Arabia. However, only 49 (representing 6.1% of the registered optometrists in Saudi Arabia in 2018) [20] optometrists completed and returned their questionnaires. Participants responded to questions about basic demographic information (age, sex, where they had their optometry education *etc.*), questions relating to their knowledge of low vision, attitudes, and practice as well as referrals for patients with low vision, and questions relating to factors that could serve as barriers to the provision of low vision services. The questions comprised both open- and closed-ended questions. The study was approved by the Research Committee, College of Applied Medical Sciences, Qassim University. The study adhered strictly to the tenets of the Helsinki Declaration on the use of humans for medical research. To ensure participants' confidentiality, the questionnaire was anonymized, and no identifying information was collected.

The responses were collated and analyzed using the Statistical Package for Social Sciences (SPSS) version 24. Descriptive statistics, including frequencies, percentages, means, and standard deviations, were computed. Chi-squared (χ^2) was used to determine the association between categorical variables. Results were presented as tables and charts where appropriate.

3. RESULTS

A total of 49 optometrists practicing in Saudi Arabia responded to the online questionnaire. This comprised 15 (30.6%) females and 34 (69.4%) males. They were aged 24 – 50 years with a median age of 30 years. The mean age of the respondents was 31.71 ± 6.67 years. The mean age of the males was 33.67 ± 6.71 years, while the mean age of the females was 27.80 ± 4.69 years. The males were significantly older than the females (p = 0.004).

Of the 49 respondents, 39 (79.6%) were Saudi nationals while 9 (18.3%) were foreign nationals. Fig. (1) shows the distribution of the respondents by nationality.

A total of 48 (98%) reported the number of years they had practiced optometry. The respondents have practiced optometry between 1 and 26 years, with 68.8% of the respondents having been in practice for 10 years. The mean number of years in practice was 7.77 ± 6.27 years (95% CI = 5.94 - 9.59). The 34 male respondents had practiced optometry between 1 and 26 years (mean = 8.97 ± 6.51 years, 95% CI = 6.70 - 11.24), while the 14 female respondents had practiced between 1 and 14 years (mean = 4.86 ± 4.64 years, 95% CI = 2.18 - 7.54). The males have been in practice longer than the females (p = 0.019).

Fig. (2) shows the mode of practice of the 49 respondents, with 51% practicing in government hospitals, including military hospitals. 24 (49%) of the respondents had additional training in low vision beyond their undergraduate optometry training. This included 5 (20.8%) who have higher degrees and post-graduation diploma and 19 (79.2%) who attended workshops in low vision as part of continuing professional training.

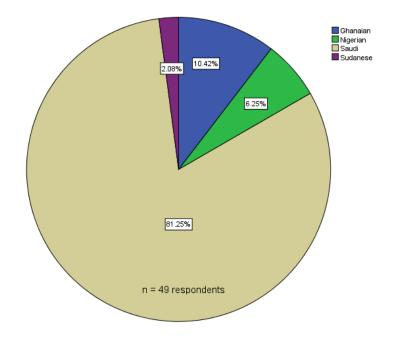


Fig. (1). Distribution of respondents according to their nationality.

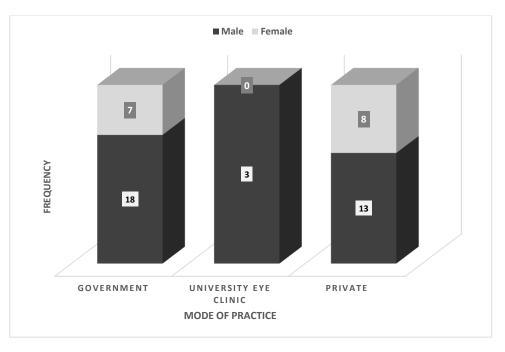


Fig. (2). Mode of the practice of respondents. Private include optical shops and private hospitals.

3.1. Knowledge of Low Vision

Table 1 shows the knowledge of low vision reported by the respondents. Only 13 (26.5%) of the respondents correctly indicated the 2 designation of low vision in terms of visual acuity (VA). Furthermore, 19 (38.8%) correctly reported that low vision is defined after medical, surgical, and optical correction of reduced vision. On the other hand, 34 (69.4%) of the respondents correctly indicated that low vision is present in spite of visual acuity if there is constricted visual field.

Univariate analysis indicated that the knowledge of low vision in terms of visual acuity, visual field, and whether the low vision is considered to be present after the medical, surgical, and optical correction was not influenced by gender, place where optometry training was obtained, or whether respondents have had any low vision training post-graduation. Whether a respondent had correct knowledge of low vision in terms of visual acuity was significantly related to the mode of practice (p = 0.023) (Table 2).

Table 1. Knowledge of definition of low vision.

Item	Frequency	Percentage
VA cut of low vision		
6/12 or worse	2	4.1
6/18 or worse	13	26.5
6/60 or worse	33	67.3
Any reduction in VA	1	2.0
POAG* wit	h 6/9 vision but constricted field	
Yes	34	69.4
No	14	28.6
Not sure	1	2.0
Low vision is after 1	nedical, surgical, and optical correction	
Yes	19	38.8
No	28	57.1
No response	2	4.1

*POAG = primary open-angle glaucoma.

Table 2. Univariate analysis of factors influencing knowledge of low vision.

Characteristics			p-value
Correct knowledge of low vision in t	terms of visual acuity		
	Yes (n, %)	No (n, %)	
Gender			
Male	9 (26.47)	25 (73.53)	0.989
Female	4 (26.67)	11 (73.33)	
Mode of practice			
Government	8 (66.67)	4 (33.33)	0.023*
University Eye Clinic	1 (33.33)	2 (66.67)	
Private	4 (19.05)	17 (80.95)	
Place where the responder	nt had optometry training	•	•
Inside Saudi Arabia	9 (24.32)	28 (75.68)	0.430
Outside Saudi Arabia	4 (27.08)	7 (63.64)	
Low vision training after graduation			
Yes	7 (29.17)	17 (70.83)	0.682
No	6 (24.00)	19 (73.47)	
Years in practice			
< 10 years	6 (19.35)	25 (80.65)	0.223
>10 year	6 (35.29)	11 (64.71)	
Correct knowledge of low vi	sion in terms of Visual field		
Gen	der		
Male	24(70.59)	10 (29.41)	0.784
Female	10 (66.67)	5 (33.33)	
Mode of practice			
Government	17 (68.00)	8 (32.00)	0.314
University Eye Clinic	1 (33.33)	2 (66.67)	
Private	16 (76.19)	5 (23.81)	
Place where the respondent had optometry training			
Inside Saudi Arabia	25 (67.57)	12 (32.43)	0.747
Outside Saudi Arabia	8 (72.75)	3 (27.27)	
Low vision training after graduation			
Yes	16 (47.06)	18 (52.94)	0.686
No	8 (53.33)	7 (46.67)	
Years in practice			

(Table 2) contd.....

Characterist	ics		p-value
< 10 years	24 (77.42)	7 (22.58)	0.133
>10 years	9 (56.25)	7 (43.75)	
Correct knowledge of low vision	in terms of definition after treat	ment	
G	ender		
Male	19 (59.38)	13 (40.63)	0.968
Female	9 (60.00)	6 (40.00)	
Mode of practice			
Government	10 (43.48)	13 (56.52)	0.057
University Eye Clinic	3 (100.00)	0 (0.00)	
Private	15 (71.43)	6 (28.57)	
Place where the respon	dent had optometry training	•	
Inside Saudi Arabia	20 (57.14)	15 (42.86)	0.356
Outside Saudi Arabia	8 (72.73)	3 (27.27)	
Low vision training after graduation			
Yes	12 (52.17)	11 (47.83)	0.312
No	16 (66.67)	8 (33.33)	
Year	in practice		·
< 10 years	19 (63.33)	11 (36.67)	0.639
>10 years	9 (56.25)	7 (43.75)	

The respondents reported age-related macular degeneration (ARMD), glaucoma, and retinitis pigmentosa as leading causes of low vision. Curiously, keratoconus, conjunctivitis, and dry eye disease were also reported as causes of low vision (Fig. 3).

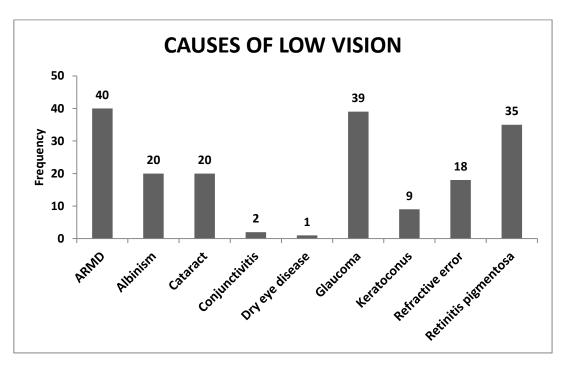


Fig. (3). Cause of low vision reported by respondents. (Total frequency is more than the number of respondents because of multiple responses).

3.2. Attitude to Low Vision

The attitude of respondents to low vision is shown in Table **3**. As much as 45 (91.8%) of the respondents indicated that patients with low vision are not blind. Therefore, something can be done to improve their vision. Consequently 46 (95.8%) indicated that optical low vision devices help low vision patients to improve visual functioning. These were considered to be positive attitudes. On the contrary, 40 (81.6%) of the

respondents indicated that low vision devices were expensive, while 21 (42.9%) reported that low vision practice was not profitable. These were considered to be negative attitudes.

Univariate analysis of factors influencing respondents' attitude to low vision is shown in Table 4. The perception that optical low vision devices are expensive was significantly associated with whether respondents obtained their training inside or outside Saudi Arabia (p = 0.035).

Table 3. Respondents' attitude to low vision.

Item	Frequency	Percentage
Patients with low vision are blin	d, so nothing much can be done	
False	45	91.8
True	1	2.0
I don't know	3	6.1
Low vision practice	e is time-consuming	
False	28	57.1
True	15	30.6
Not sure	6	12.2
Optical LVDs* does not help		
False	46	95.8
True	2	4.1
No response	1	2.0
LVDs are expensive		
False	5	10.2
True	40	81.6
Not sure	4	8.2
Low vision practice is not profitable		
False	17	34.7
True	21	42.9
Not sure	11	22.4

*LVDs = low vision devices.

Table 4. Univariate analysis of factors influencing the attitude.

Characteristic	'S		p-value
People with low vision are blind, and so	nothing can be done to help		
	False (n, %)	True (n, %)	
Gender			
Male	32 (96.97)	1 (3.03)	0.526
Female	13 (100.00)	0 (0.00)	
Mode of practice			
Government	22 (95.65)	1 (4.35)	0.929
University Eye Clinic	3 (100.00)	0 (0.00)	
Private	20 (95.24)	1 (4.76)	
Place where the responde	ent had optometry training		
Inside Saudi Arabia	34 (97.14)	1 (2.86)	0.377
Outside Saudi Arabia	10 (90.91)	1 (9.09)	
Low vision training after graduation			
Yes	23 (100.00)	0 (0.00)	0.312
No	22 (95.65)	1 (2.17)	
Years in practice			
< 10 years	27 (96.43)	1 (3.57)	0.431
>10 year	17 (100.00)	0 (0.00)	
Low vision practic	e is time consuming	•	-
Ger	nder		
Male	9 (30.00)	21 (70.00)	0.307
Female	6 (46.15)	7 (53.85)	
Mode of practice			
Government	7 (31.82)	15 (68.18)	0.895
University Eye Clinic	1 (33.33)	2 (66.67)	
Private	7 (38.89)	11 (61.11)	
Place where the respondent had optometry training			

The Open Ophthalmology Journal, 2021, Volume 15 223

KAP of Optometrists Regarding Low Vision

(Table 4) contd	
-----------------	--

Characteristics			p-value
Inside Saudi Arabia	11 (33.33)	22 (66.67)	>0.999
Outside Saudi Arabia	3 (33.33)	6 (66.67)	
Low vision training after graduation			
Yes	8 (36.36)	14 (63.64)	0.835
No	7 (33.33)	14 (66.67)	
Years in practice			
< 10 years	12 (44.44)	15 (55.56)	0.113
>10 years	3 (20.00)	12 (80.00)	
LVDs do not help peop	ole with low vision		
Gender			
Male	32 (94.12)	2 (5.88)	0.354
Female	14 (100.00)	0 (0.00)	
Mode of practice			
Government	24 (96.00)	1 (4.00)	0.026*
University Eye Clinic	2 (66.67)	1 (33.33)	
Private	20 (100.00)	0 (0.00)	
Place where the respondent	had optometry training		-
Inside Saudi Arabia	35 (97.22)	1 (2.78)	0.364
Outside Saudi Arabia	10 (90.91)	1 (9.09)	
Low vision training after graduation			
Yes	23 (95.83)	1 (4.17)	>0.999
No	23 (95.83)	1 (4.17)	
Year in practice			
< 10 years	29 (96.67)	1 (3.33)	0.677
>10 years	16 (94.12)	1 (5.88)	
Optical low vision dev	ices are expensive		
Gende	-		
Male	3 (9.68)	28 (90.32)	0.649
Female	2 (14.29)	12 (85.71)	
Mode of practice	· · · · · ·		
Government	2 (8.70)	21 (91.30)	0.440
University Eye Clinic	1 (33.33)	2 (66.67)	
Private	2 (10.53)	17 (89.47)	
Place where the respondent	, , ,		
Inside Saudi Arabia	2 (5.88)	32 (94.12)	0.035*
Outside Saudi Arabia	3 (30.00)	7 (70.00)	
Low vision training after graduation	()	, , , , , , , , , , , , , , , , , , ,	
Yes	4 (17.39)	19 (82.61)	0.170
No	1 (4.55)	21 (95.45)	
Years in practice	- ()	(,)	
< 10 years	3 (10.71)	25 (89.29)	0.858
>10 years	2 (12.50)	14 (87.50)	
Low vision practice		11(07.50)	
Gender			
Male	14 (48.12)	15 (51.72)	0.431
Female	3 (33.33)	6 (66.67)	0.451
Mode of practice	5 (55.55)	0 (00.07)	
Government	7 (36.84)	12 (63.16)	0.225
University Eye Clinic	2 (100.00)	0 (0.00)	- 0.225
Private	8 (47.06)	9 (52.94)	
		7 (32.94)	
Place where the respondent Inside Saudi Arabia		16 (61 54)	0.367
Outside Saudi Arabia	10 (38.46) 6 (54.55)	16 (61.54) 5 (45.45)	0.30/
	0(04.00)	2 (42,42)	1

224 The Open Ophthalmology Journal, 2021, Volume 15

(Table 4) contd.....

Characteristics			p-value
Yes	10 (50.00)	10 (50.00)	0.492
No	7 (44.74)	11 (55.26)	
Year in practice			
< 10 years	11 (47.83)	12 (52.17)	0.769
>10 years	6 (42.86)	8 (57.14)	

3.3. Practice Related to Low Vision

A total of 41 (83.7%) of the respondents have encountered patients with low vision since they started practicing optometry. However, only 10 (20.4%) provide low vision services (LVS) in their clinic/hospital (Table 5). With respect to referral practices, 36 (73.5%) provide referral services for patients with low vision.

Table 6 shows the univariate analysis of the factors

Table 5. Referral practices with respect to low vision.

influencing the practice of low vision by respondents. Respondents who have practiced for less than 10 years were more likely to refer patients with low vision than those who have practiced for more than 10 years (OR = 4.04, 95% CI = 0.83 - 20.20). Furthermore, whether respondents provide low vision services was related to years in practice (p = 0.01). Also, optometrists who had their training outside of Saudi Arabia were likely not to know where low vision services are provided in the Kingdom (p < 0.0001).

Item	Frequency	Percentage
Encounter patients with low	v vision since you started practicing	
Yes	41	83.7
No	8	16.3
Do you provide low visio	on service in your clinic/hospital?	
Yes	10	20.4
No	39	79.6
Does your clinic/hospi	tal provide low vision services?	
Yes	11	22.4
No	38	77.6
Do you know any facility in Saudi An	rabia where low vision services are pro	wided?
Yes	36	73.5
No	13	26.5
Where do you refe	er patients with low vision?	
I do not refer	12	24.4
Tertiary hospital (including KKESH*)	26	53.2
Qassim University	1	2.0
Private low vision clinic	9	18.4
No response	1	2.0

*KKESH = King Khaled Eye Specialist Hospital.

Table 6. Univariate analysis of factors influencing practice.

Characteristics			p-value
Have you ever encountered a patient with low vision?	Yes (n, %)	No (n, %)	
Gender			
Male	27 (81.82)	6 (18.18)	0.099
Female	13 (100.00)	0 (0.00)	
Mode of practice			
Government	21 (87.50)	3 (12.50)	0.628
University Eye Clinic	3 (100.00)	0 (0.00)	
Private	17 (80.95)	4 (19.05)	
Place where the respondent had optometry training			
Inside Saudi Arabia	29 (80.56)	7 (19.44)	0.113
Outside Saudi Arabia	11 (100.00)	0 (0.00)	
Low vision training after graduation			

KAP of Optometrists Regarding Low Vision

(Table 8) contd.....

Characteristics			p-value
Yes	21 (91.30)	2 (8.70)	0.268
No	20 (80.00)	5 (20.00)	
Years in practice			
< 10 years	26 (83.87)	5 (16.13)	0.741
>10 years	14 (87.50)	2 (12.50)	
Do you provide low vision services in your practice?			
Gender			
Male		27 (79.41)	0.962
Female	3 (20.00)	12 (80.00)	
Mode of practice			
Government		20 (80.00)	0.109
University Eye Clinic	2 (66.67)	1 (33.33)	
Private	3 (14.29)	18 (85.71)	
Place where the respondent had optometry training		-	
Inside Saudi Arabia	7 (19.92)	30 (81.08)	0.549
Outside Saudi Arabia	3 (27.27)	8 (72.73)	
Low vision training after graduation			
Yes	7 (29.17)	17 (70.83)	0.136
No	3 (12.00)	22 (88.00)	
Years in practice			
< 10 years	3 (9.68)	28 (90.32)	0.010*
>10 years	7 (41.18)	10 (58.82	
Do you know where low vow vision service is provided in Saudi Arabia?			
Gender			
Male	25 (73.53)	9 (26.47)	0.989
Female	11 (73.33)	4 (26.67)	
Mode of practice			
Government	22 (88.00)	3 (12.00)	0.059
University Eye Clinic	2 (66.67)	1 (33.33)	
Private	12 (57.14)	9 (42.86)	
Place where the respondent had optometry training			
Inside Saudi Arabia	32 (86.49)	5 (13.51)	< 0.0001
Outside Saudi Arabia	3 (27.27)	8 (72.73)	
Low vision training after graduation			
Yes	20 (83.33)	4 (16.67)	0.125
No	16 (64.00)	9 (36.00)	
Years in practice			
< 10 years	22 (70.97)	9 (29.03)	0.384
>10 years	14 (82.35)	3 (17.65)	
Do you refer low vision patients?			
Gender			
Male	25 (75.76)	8 (24.24)	0.857
Female	11 (73.33)	4 (26.67)	
Mode of practice			
Government	18 (72.00)	7 (28.00)	0.553
University Eye Clinic	1 (50.00)	1 (50.00)	
Private	17 (80.95)	4 (19.05)	
Place where the respondent had optometry training			
Inside Saudi Arabia	27 (72.97)	10 (27.03)	0.651
Outside Saudi Arabia	8 (80.00)	2 (20.00)	
Low vision training after graduation			
Bow vision training after graduation	<u> </u>	4 (17 20)	0.242
Yes	19 (82.61)	4(1/.39)	0.243
	19 (82.61) 17 (68.00)	4 (17.39) 8 (32.00)	0.243

226 The Open Ophthalmology Journal, 2021, Volume 15

(Table 8) contd.....

Characteristics			p-value
< 10 years	26 (83.87)	5 (16.13)	0.040*
>10 years	9 (56.25)	7 (43.75)	

Referral to a low vision clinic was the major action taken by respondents who do not provide low vision services (42.1%), followed by counselling (27.4%). Table 7 shows the action taken by respondents who do not provide low vision services.

	Table 7. A	ction taken	for patient	s with low	vision.
--	------------	-------------	-------------	------------	---------

Action taken	Frequency	Percentage
Refer to Low vision clinic	40	42.1
Counsel them on the condition	26	27.4
Go abroad for treatment	13	13.7
Buy hand magnifier	8	8.4
Change job if vision is affecting your job	4	4.2
Seek spiritual help (prayer)	3	3.2
Referred to school for the blind	1	1.0
Total*	95	100.0

*Total exceeded the number of respondents because of multiple responses as each respondent was required to indicate all the actions taken.

3.4. Barriers

The barriers reported to militate against the practice of low vision included insufficient training (39.2%), unavailability of low vision devices locally (24.7%), amongst others (Table 8).

Table 8. Barriers to the provision of low vision services.

Barriers	Frequency	Percentage
Insufficient training	38	39.2
Unavailability of low vision devices	24	24.7
Low vision practice is too cumbersome	8	8.2
Children with low vision do better when they are sent to the school for the blind	8	8.2
Low vision practice is not financially rewarding	7	7.2
There are too many calculations	7	7.2
Low vision device does not help much	5	5.2
Total*	97	100.0

*Total exceeded the number of respondents because of multiple responses as each respondent was required to indicate all the actions taken.

4. DISCUSSION

Given their curriculum (which has a strong base in optics and vision science) [21] and job specification, optometrists are better suited to provide clinical low vision services in KSA. To access optometrists' readiness to provide low vision services in KSA, it was imperative to investigate their knowledge, attitudes, and practices (KAP) of low vision services. From a survey of available database, this appears to be the first study investigating the KAP of optometrists in Saudi Arabia. A study that explored the state of low vision had used a 7-item questionnaire to determine the personnel who provide low vision services in randomly selected eye care facilities in Riyadh [12].

The majority of the respondents do not have accurate knowledge of the definition of low vision in terms of visual

acuity (73.5%) and whether the low vision is considered to be present after medical, surgical, and optical correction (61.2%). Respondents in government practices were significantly more likely to have correct knowledge of low vision in terms of visual acuity (p = 0.023). This difference in knowledge could reflect the fact that the majority of optometrists in private practices provide refractive error services using spectacle and contact lenses. Although this is the case for optometrists in government hospitals, these practice in a multidisciplinary setting and therefore may have more interactions with a variety of cases, including patients with low vision. The proportion of those who knew the WHO definition of low vision was similar to the results for Indian eye care professionals [22]. This inappropriate characterization of low vision could lead to poor referral practices. Those who do not have low vision as per WHO definition [1, 2] will be referred for services or late referral of those with low vision. Using different visual acuity cut-off points to define low vision has been reported to influence referral patterns by Australian ophthalmologists [23].

Furthermore, respondents have a poor attitude to low vision practice. The majority of respondents held the opinion that low vision practice is time-consuming and not profitable and that optical low vision devices are expensive. Not having low vision specialists and expensive low vision devices have previously been cited as reasons for not providing low vision services in Riyadh [12]. Financial non-viability, the huge cost of low vision services, and time to conduct low vision services have been identified as barriers to low vision services among Canadian optometrists [21]. Over the period since Alotaibi's 2006 study, some Saudi optometrists have undertaken graduate training in low vision care. This held opinion has the effect of dissuading optometrists from providing low vision services. Low vision practice being time-consuming and not lucrative were among the factors identified as perceived barriers to the provision of low vision service among ophthalmologists in Nigeria [24]. The present study showed that nearly 43% of the respondents are in private practice. These private practices operate to maximize profit and are therefore less likely to engage in low vision practice, which is perceived to be less profitable. Although the government of Saudi Arabia provides health insurance coverage for all her citizens and public service workers, the insurance does not cover spectacle lens correction for refractive errors and optical low vision devices for people with low vision. These factors will further limit access to low vision services in Saudi Arabia. Despite these poor attitudes to low vision services, over 90% of respondents believed that patients with low vision are not blind and that something can be done to assist them.

Although over 83.7% of respondents have had an encounter with patients with low vision, 24.4% of respondents do not refer low vision patients for low vision services. This included 10 (20.4%) who provide low vision services. Respondents who have been in practice for more than 10 years were more likely to provide low vision services than those who have been in practice for less than 10 years (p = 0.010), and

were also less likely to refer patients for low vision services (p = 0.040). This is probably because, having been in practice for that long, they may have developed skills to provide low vision services. It should be remarked, though, that the present study did not enquire about the nature of low vision services provided. Anecdotal evidence has shown that patients with low vision are usually given handheld magnifiers without appropriate low vision evaluation. Furthermore, optometrists trained outside of Saudi Arabia where less likely to know facilities where low vision services are provided (p < 0.0001). The aggregate of these factors could potentially impact the provision of low vision services in Saudi Arabia.

The study also indicated that respondents who do not provide low vision services offer different courses of action to patients with low vision when they present (Table 7). Though 55.8% would advise a referral (locally or abroad), it is worthy to note that patients are counseled to take action such as changing jobs, seeking spiritual help, or buying a hand magnifier without appropriate recommendation as to the utility and magnification of the commercially off-the-shelf magnifier. These observations further underscore the fact that optometrists in KSA do not offer appropriate assistance to people with low vision.

Beyond the poor knowledge, attitudes, and practices regarding low vision services, respondents also indicated a number of barriers to their ability to provide low vision services (Table 8). The major barrier identified by respondents is insufficient training (39.2%). Lack of or insufficient training have been reported to be a major barrier hindering eye care professionals from providing low vision services [23 - 25]. Wrong perceptions about low vision practice were also identified as barriers. These included perceptions that children with low vision benefit from school for the blind, low vision practice is not financially rewarding, and that low vision device does not help people with a low vision much. Several studies have reported the barriers faced by eye care professionals in providing care and referral services for people with low vision [22 - 27]. Some of the barriers related to inadequate training in low vision and poor knowledge and awareness of low vision, and the impact of low vision devices on patients with low vision

That optometrists in this study and other practitioners in other studies indicated that low vision device does not help patients with low vision much may relate to the fact that clinicians use improvement in clinical measures of visual functions as a yardstick for success in low vision service for patients. Studies have demonstrated the utility of patients' perspectives to evaluate the impact of low vision devices [28, 29]. These studies indicated that optical low vision devices significantly improve the quality of life of patients with low vision despite inapparent improvement in visual acuity or other clinical measures of visual function.

In applying the result from this study, the following limitations to the study should be noted. Firstly the few respondents to this study could affect the generalization of the result to the general population of optometrists in Saudi Arabia. The results, however, provide a peek into the knowledge, attitudes, and practices of optometrists in Saudi Arabia to low vision services. Secondly, being a questionnaire survey, the authors do not have any means of verifying the response of the study respondents.

The poor knowledge, attitudes, and practices of optometrists in Saudi Arabia regarding low vision coupled with the reported barriers (some of which stem from the poor perception of low vision) could affect the provision of low vision services. To address this problem, it is suggested that the low vision course offered at the doctor of optometry (OD) level be reviewed. The review should, among others, address the wrong perception held by optometrists regarding low vision. While this suggestion will focus on those in training, programs aimed at re-educating practicing optometrists to address the knowledge, attitudes, practices, and issues identified in this study should be undertaken for practicing optometrists in Saudi Arabia.

CONCLUSION

The study identified poor knowledge and attitude towards the practice of low vision amongst optometrists in Saudi Arabia as well as identified a number of barriers militating against the practice of low vision amongst study respondents.

ETHICS APPROVAL AND CONSENT TO PARTICIPATE

This study was approved by the Research Committee of College of Applied Medical Sciences, Qassim university with approval no. RC/CAMS/19-04-Q-001.

HUMAN AND ANIMAL RIGHTS

No Animals were used in this research. All human research procedures were followed in accordance with the ethical standards of the committee responsible for human experimentation (institutional and national), and with the Helsinki Declaration of 1975, as revised in 2013.

CONSENT FOR PUBLICATION

Each participant gave informed consent before filling out the online questionnaire. Being a questionnaire survey, the study posed very minimal risk to study participants; however, the responses were anonymized to preserve the confidentiality of the respondents.

AVAILABILITY OF DATA AND MATERIALS

The data supporting the findings of the article is available from corresponding author [G.O.O] upon reasonable request.

FUNDING

This study was carried out as part of the research responsibilities of the authors, who are employees of the Department of Optometry, College of Applied Medical Sciences, Qassim University.

CONFLICT OF INTEREST

The authors declare no conflict of interest, financial or otherwise.

ACKNOWLEDGEMENTS

Declared none.

REFERENCES

- World Health Organization. International statistical classification of diseases, injuries and causes of death, tenth revision. Geneva 1993.
- WHO. Management of low vision in children. Geneva: World Health Organization 1992. Contract No.: WHO/PBL/93.27.
- [3] Tabbara KF, Ross-Degnan D. Blindness in Saudi Arabia. JAMA 1986; 255(24): 3378-84.

[http://dx.doi.org/10.1001/jama.1986.03370240048035] [PMID: 3712697]

[4] Al-Shaaln FF, Bakrman MA, Ibrahim AM, Aljoudi AS. Prevalence and causes of visual impairment among Saudi adults attending primary health care centers in northern Saudi Arabia. Ann Saudi Med 2011; 31(5): 473-80.

[http://dx.doi.org/10.4103/0256-4947.84624] [PMID: 21911984]

- [5] Al Faran MF, Al-Rajhi AA, Al-Omar OM, Al-Ghamdi SA, Jabak M. Prevalence and causes of visual impairment and blindness in the south western region of Saudi Arabia. Int Ophthalmol 1993; 17(3): 161-5. [http://dx.doi.org/10.1007/BF00942931] [PMID: 8262716]
- [6] Al Ghamdi AH, Rabiu M, Hajar S, Yorston D, Kuper H, Polack S. Rapid assessment of avoidable blindness and diabetic retinopathy in Taif, Saudi Arabia. Br J Ophthalmol 2012; 96(9): 1168-72.
 [http://dx.doi.org/10.1136/bjophthalmol-2012-301874] [PMID: 22790436]
- [7] Al-Ghamdi AS. Adults visual impairment and blindness An overview of prevalence and causes in Saudi Arabia. Saudi J Ophthalmol 2019; 33(4): 374-81.
- [http://dx.doi.org/10.1016/j.sjopt.2019.10.001] [PMID: 31920448]
 [8] Hajar S, Al Hazmi A, Wasli M, Mousa A, Rabiu M. Prevalence and causes of blindness and diabetic retinopathy in Southern Saudi Arabia. Saudi Med J 2015; 36(4): 449-55.
- [http://dx.doi.org/10.15537/smj.2015.4.10371] [PMID: 25828282]
 [9] Parrey MU, Alswelmi FK. Prevalence and causes of visual impairment among Saudi adults. Pak J Med Sci 2017; 33(1): 167-71.
- [http://dx.doi.org/10.12669/pjms.331.11871] [PMID: 28367193]
 [10] Tabbara KF, El-Sheikh HF, Shawaf SS. Pattern of childhood blindness at a referral center in Saudi Arabia. Ann Saudi Med 2005; 25(1): 18-21.

[http://dx.doi.org/10.5144/0256-4947.2005.18] [PMID: 15822489]

- [11] Al Faran MF. Prevalence of ocular disorders among schoolboys in five villages in Al-Baha region. Ann Saudi Med 1992; 12(1): 3-7. [http://dx.doi.org/10.5144/0256-4947.1992.3] [PMID: 17589123]
- [12] Alotaibi AZ. The state of low vision services in Saudi Arabia. Clin Exp Med Lett 2006; 47(4): 215-8.
- [13] Al Motowa S, Khandekar R, Al-Towerki A. Resources for eye care at secondary and tertiary level government institutions in Saudi Arabia. Middle East Afr J Ophthalmol 2014; 21(2): 142-6. [http://dx.doi.org/10.4103/0974-9233.129761] [PMID: 24791105]
- [14] Aldebasi YH, Ahmed MI, Monaco WA. Are optometrists necessary in primary health care centres in Saudi Arabia? African Vision and Eye

Health 2018; 77(1)

[http://dx.doi.org/10.4102/aveh.v77i1.402]

- [15] Raman U. Human resources for eye care: changing the way we think. Commun Eye Health 2009; 22(69): 12. IPMID: 195067151
- [16] Chiang PP-C, O'Connor PM, Le Mesurier RT, Keeffe JE. A global survey of low vision service provision. Ophthalmic Epidemiol 2011; 18(3): 109-21.
- [http://dx.doi.org/10.3109/09286586.2011.560745] [PMID: 21609239]
 [17] Chiang PP-C, Keeffe JE. Improving access to low vision services. Community Eye Health 2012; 25(77): 15.
- [PMID: 22879698]
 [18] Andrade C, Menon V, Ameen S, Kumar Praharaj S. Designing and conducting knowledge, attitude, and practice surveys in psychiatry: Practical guidance. Indian J Psychol Med 2020; 42(5): 478-81.
- [http://dx.doi.org/10.1177/0253717620946111] [PMID: 33414597] [19] Jacobsen KH. Introduction to health research methods. Burlington,
- MA: Jones & Bartlett Publishers 2016.
- [20] Health Statistics Annual Book. Riyadh 2018.
- [21] Lam HYN. Low vision service provision by optometrists: A nationwide survey. MSc thesis University of Waterloo. 2013.
- [22] Jose J, Thomas J, Bhakat P, Krithica S. Awareness, knowledge, and barriers to low vision services among eye care practitioners. Oman J Ophthalmol 2016; 9(1): 37-43. [http://dx.doi.org/10.4103/0974-620X.176099] [PMID: 27013827]
- [23] Keeffe JE, Lovie-Kitchin JE, Taylor HR. Referral to low vision services by ophthalmologists. Aust N Z J Ophthalmol 1996; 24(3): 207-14. [http://dx.doi.org/10.1111/j.1442-9071.1996.tb01582.x] [PMID:

[http://dx.doi.org/10.1111/j.1442-90/1.1996.to01582.x] [PMID: 8913122]

- [24] Okoye OI, Aghaji AE, Umeh RE, Nwagbo D F E, Chuku A. Barriers to provision of clinical low-vision services among ophthalmologists in Nigeria. Vis Impair Res 2007; 9(1): 11-7. [http://dx.doi.org/10.1080/13882350701198702]
- [25] Lim HY, O'Connor PM, Keeffe JE. Low vision services provided by optometrists in Victoria, Australia. Clin Exp Optom 2008; 91(2): 177-82.

[http://dx.doi.org/10.1111/j.1444-0938.2007.00214.x] [PMID: 18271781]

- [26] Adam R, Pickering D. Where are all the clients? Barriers to referral to low vision rehabilitation. Vis Impair Res 2007; 9: 45-50. [http://dx.doi.org/10.1080/13882350701481033]
- [27] Khan SA, Shamanna B, Nuthethi R. Perceived barriers to the provision of low vision services among ophthalmologists in India. Indian J Ophthalmol 2005; 53(1): 69-75. [http://dx.doi.org/10.4103/0301-4738.15293] [PMID: 15829755]
- [28] Raasch TW, Leat SJ, Kleinstein RN, Bullimore MA, Cutter GR. Evaluating the value of low-vision services. J Am Optom Assoc 1997; 68(5): 287-95. [PMID: 9170794]
- [29] Ovenseri Ogboro GO, Osafo-Agyei H, Akpalaba REU, Addy J, Ovenseri EO. Impact of low vision services on the quality of life of low vision patients in Ghana. Afr Vision Eye Health 2016; 75(1): a19. [http://dx.doi.org/10.4102/aveh.v75i1.19]

© 2021 Ovenseri-Ogbomo and Alghamdi.

This is an open access article distributed under the terms of the Creative Commons Attribution 4.0 International Public License (CC-BY 4.0), a copy of which is available at: (https://creativecommons.org/licenses/by/4.0/legalcode). This license permits unrestricted use, distribution, and reproduction in any medium, provided the original author and source are credited.